Minnesota Infrastructure Alliance

Welcome to our Q3 meeting!

Wednesday September 6, 2023



Agenda and Ground Rules

Agenda:

- 1. Welcome and background
- 2. Introductions
- 3. Calendar review
- 4. Funding update
- 5. 2023 communications plan
- 6. 2023 Legislative review and 2024 Ideas
- 7. Roundtable- What are your 2024 priorities?
- 8. Develop Q3 talking points

Ground rules:

- Raise your hand in the room or online to talk
- Online moderator will watch the chat
- Introduce yourself and your organization when you talk
- Try to share the airtime

Who are we?



Minnesota
Infrastructure
Alliance (MNIA)

2009 - 2021

2022

Vision

Minnesota Infrastructure

Alliance is a coalition of professional organizations striving to provide and maintain safe and sustainable infrastructure across Minnesota.



Updated Mission

Our mission is to increase awareness of infrastructure and infrastructure needs and articulate a convincing case for increased investment in Minnesota infrastructure through a coordinated voice and communication of unified, comprehensive needs.



Goals and Audiences



Increase public awareness



Enhance professional collaboration



Educate and
Engage
policy
makers



Who is involved?





































MNIA Team structure



Steering committee



























Legislative coordination



NSPE-MN











Individual organization, municipality or utility can implement actions or access tools

Steering Committee

Michelle Stockness, Chair, Freshwater

Jeannine Clancy, TKDA

Jonathan Curry, ACEC MN

Margaret Donahoe, Secretary, Transportation Alliance

Amy Grothaus, *Treasurer*, APWA MN liaison, Braun Intertec

Brad Henry, U of MN, MN IAM

Katie Zadrozny, ASCE MN rep, Barr Engineering Co.

Introductions:





































Please share:

- Name
- Organization



What have we been up to lately?

- April 20: MnIA meeting.
- May 15: presentation at the MN
 Transportation Conference.
- May 18: sent out Q2 talking points.
- May 22: 2023 bonding bill passed,
 Minnesota legislative session ended.



Review our Calendar

	Increase public awareness	Enhance professional collaboration	Educate and Engage Policy Makers
May	May 7-13: drinking water week May 15-19 Infrastructure week	May 10-12: APWA spring conference May 15-17: MN Transportation Conference May 22-24: CSWEA Annual Conference	May 15-19 Infrastructure week May 22- legislative session ends
June		June 21-23: MCEA Summer Conference	
July			
August	Aug 24: APWA day at the State fair	August 26-30: APWA PWX	
September Q3 meeting		Sept 19-22: MN AWWA Conference	
October	October 19: Imagine a Day Without Water	Oct 17-18: MN Water Resources Conf.	
November Q4 meeting		Nov 10- CSWEA Conf on the Environment Nov 16-17: APWA Fall conference Nov 28-20: MN Watersheds	

Discussion: Funding update



Discussion: 2023 Communication Plan



June – September: Review and Strategize

Summarize Legislative Session and Celebrate!

Review information on needs and asset condition.

Continue to update the website.

Review inventory of videos and reports to see if they can be re-used/re-published.

Provide updates on activities of partner groups.

October – December: Plan for Following Year

Convene a meeting of the Infrastructure Alliance: discuss new projects and media outreach.

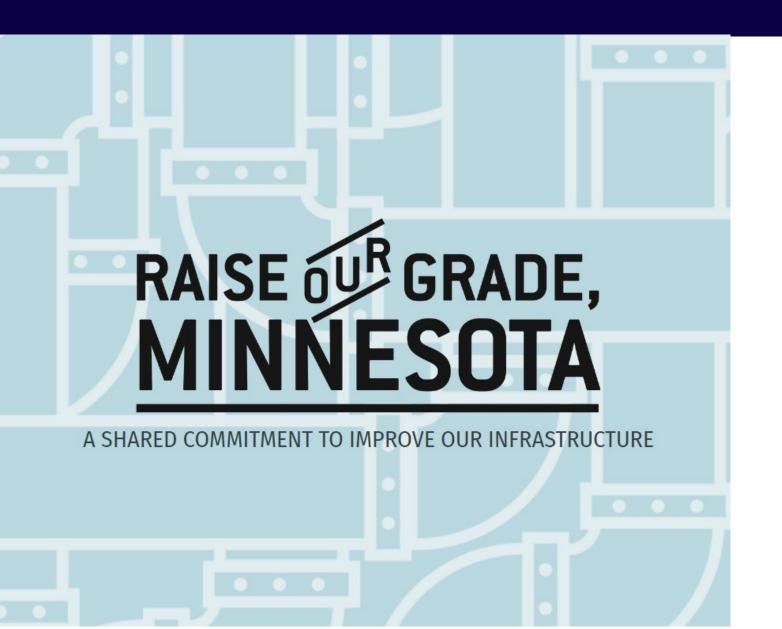
Track impact of work done in 2023

Update messages and stories regarding the importance of infrastructure investments.


Develop a new budget for 2024/Work Plan for 2024

Continue to promote partner events.

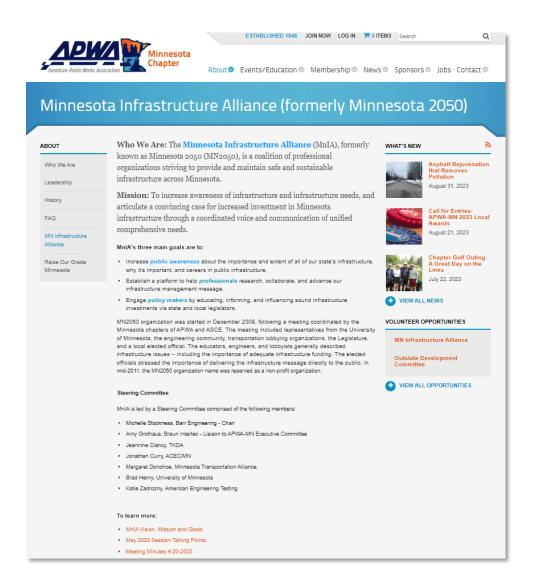
Raise our Grade website




Our Ask: please share this at every conference to have attendees contact legislators



Minnesota Infrastructure Alliance website





Legislative Update



Session Overview

- DFL Trifecta
- Budget Year
- Bonding bill not passed since 2020



Outcome: \$2.6 Billion Capital Investment Funding

Transportation: \$1 Billion GF spending FY24-25 \$599 Million Trunk Highway Bonds (3 years)

Over the next 4 years: \$3.8 Billion in Ongoing, Dedicated Revenue!

No Surplus in Transportation

Revenue Source	February 2022	November 2022	February 2023	\$ Amount Change
	FY24/FY25	FY24/FY25	FY24/FY25	
Fuel Tax	\$933M/\$940M	\$911M/\$905M	\$913M/\$902M	-\$20M/-\$38M
Tab Fees	\$920M/\$948M	\$874M/\$909M	\$875M/\$910M	-\$45M/-\$38M
MVST (HUTDF)	\$637M/\$649M	\$607M/\$616M	\$593M/\$601M	-\$44M/-\$48M
MVST (Transit)	\$424M/\$432M	\$404M/\$410M	\$395M/\$400M	-\$29M/-\$32M
MVLST	\$76M/\$76M	\$58/M/\$57M	\$52M/\$52M	-\$24M/-\$24M
Auto Parts/Rental	\$199M/\$202M	\$196M/\$198M	\$198M/\$200M	-1M/-\$2M

2023 Session

Omnibus Transportation Budget Bill

- One-Time General Fund dollars Target of \$1 Billion
 - Transfer to THF -\$152.65M
 - Matching Dollars for IIJA \$216M
 - NLX Rail line from Mpls to Duluth \$194M
 - Local Roads and Bridges \$36M
 - Blue Line LRT \$50M
 - GM Transit \$40M
 - Local Road and Bridge \$36M
 - Named Projects \$131.8M

2023 Session

Omnibus Transportation Budget Bill

- Revenue Increases
 - Metropolitan Area Sales Tax: ¾ cent. Distributed to Metro Transit and counties
 - <u>Tab fee increase</u> increase tax rate and slow depreciation schedule. Generates about \$230 million per year.
 - MVST increase from 6.5% to 6.875%. Keeps 60/40 highway/transit split. Increases percentage for GM transit.
 - Delivery Fee of \$.50 per order on orders over \$100
 - Index Gas Tax Tied to CCI with 3% cap per year.

2023 Session

Ongoing, Dedicated Revenue: FY24-27 – 4 Year Totals

THF - \$787,834,530

CSAH - \$394,562,635

Metro Counties - \$450,078,000

MSAS/Large Cities - \$148,253,335

Small Cities - \$ 70,360,000

Towns - \$ 59,764,087

GM Transit - \$ 81,972,000

METC - \$1,739,411,000

Trunk Highway Bonds

Over 3 years – FY24-27

MnDOT Facilities –\$87.4M



- Corridors of Commerce \$153M
- State Road Construction \$200M
- Named Projects \$166.15M

TOTAL - \$599.2M

Capital Bonding Bill

	GO/GF
BWSR – Local Road Wetland Replacement Program	\$12M
MnDOT LRIP - Undesignated LRIP – Townships Named Road Projects	\$78.954M \$ 6M \$146.42M
Local Bridge – Undesignated Named Bridge Projects	\$67M \$41.9M
Air and other modes	\$24.47M
Highway Railroad Grade Crossings Port Development Assistance Safe Routes to School Active Transportation Minnesota Rail Service Improvement Greater MN Transit Capital	\$ 3.6M \$18.097M \$ 2.4M \$ 1.2M \$ 9.6M \$ 3M
Metropolitan Council Bus Rapid Transit Apple Valley Transit Station	\$72M \$ 7M
Transportation TOTAL	\$493.714M

Be Part of Something Big!



www.transportationalliance.com

525 Park Street, Ste. 240 St. Paul, MN 55103

Margaret@transportationalliance.com

Legislative update



Roundtable: How can MnIA help you?

What are your priorities for 2023?



Do you have suggestions for our legislative agenda?

Ground rules:

- Raise your hand in the room or online to talk
- Online moderator will watch the chat
- Introduce yourself and your organization when you talk
- Try to share the airtime

Discussion: develop Q3 talking points



Increase public awareness



Enhance professional collaboration



Educate and
Engage
policy
makers



Q2 Talking Points



Needs vs Funding Gap

IIJA Matching Funds are needed from state for agencies and local governments

Inflation is eating away at infrastructure dollars

Infrastructure continues to age and deteriorate

Infrastructure benefits from one-time funds in Capital Investment bill

Infrastructure investment signals commitment to a baseline quality of life for all Minnesotans







Thank you! Watch for more info!

